### **Block Library**

### R-28T 28" (710mm) TOP

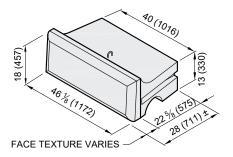
Face Texture: Cobble / Limestone
Block Weight: 1230 lb (557 kg)
Block Volume: 8.57 ft<sup>3</sup> (0.243 m<sup>3</sup>)
Center of Gravity: 14.9" (378mm)

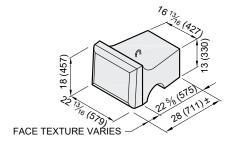
Kingstone / Ledgestone 1160 lb (530 kg) 8.07 ft<sup>3</sup> (0.229 m<sup>3</sup>) 14.2" (362mm)

### R-28HT 28" (710mm) HALF TOP

Face Texture: Cobble / Limestone
Block Weight: 570 lb (260 kg)
Block Volume: 4.01 ft<sup>3</sup> (0.113 m<sup>3</sup>)
Center of Gravity: 15.3" (389 mm)

Kingstone / Ledgestone 540 lb (240 kg) 3.76 ft<sup>3</sup> (0.106 m<sup>3</sup>) 14.7" (373 mm)





### R-28M 28" (710mm) MIDDLE

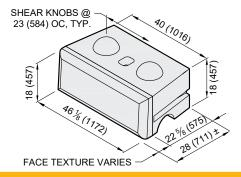
Face Texture: Cobble / Limestone
Block Weight: 1610 lb (730 kg)
Block Volume: 11.28 ft³ (0.319 m³)
Center of Gravity: 13.9" (354 mm)

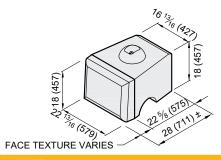
Kingstone / Ledgestone 1540 lb (700 kg) 10.78 ft<sup>3</sup> (0.305 m<sup>3</sup>) 13.4" (340 mm)

### R-28HM 28" (710mm) HALF MIDDLE

Face Texture: Cobble / Limestone
Block Weight: 750 lb (340 kg)
Block Volume: 5.23 ft<sup>3</sup> (0.148 m<sup>3</sup>)
Center of Gravity: 14.3" (364 mm)

Kingstone / Ledgestone 710 lb (320 kg) 4.98 ft<sup>3</sup> (0.141 m<sup>3</sup>) 13.8" (350 mm)





### R-28B 28" (710mm) BOTTOM

Face Texture: Cot Block Weight: 174 Block Volume: 12. Center of Gravity: 14.

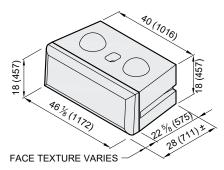
Cobble / Limestone 1740 lb (790 kg) 12.19 ft<sup>3</sup> (0.345 m<sup>3</sup>) 14.0" (355 mm)

Kingstone / Ledgestone 1670 lb (760 kg) 11.70 ft<sup>3</sup> (0.331 m<sup>3</sup>) 13.5" (343 mm)

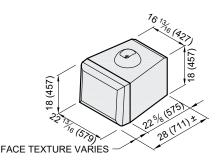
### R-28HB 28" (710mm) HALF BOTTOM

Face Texture: Cobble / Limestone
Block Weight: 810 lb (370 kg)
Block Volume: 5.66 ft<sup>3</sup> (0.160 m<sup>3</sup>)
Center of Gravity: 14.3" (364 mm)

Kingstone / Ledgestone 770 lb (350 kg) 5.41 ft<sup>3</sup> (0.153 m<sup>3</sup>) 13.8" (352 mm)



- 1. Units for dimensions are inches (mm), typical unless noted otherwise.
- Block production varies with each licensed Redi-Rock manufacturer. Confirm availability before Specifying or Ordering.
- 3. Center of Gravity is measured from the back of block.
- 4. Actual block volumes and weights may vary.



- 5. Weights are based upon a concrete density of 143 lb/ft<sup>3</sup> (2291kg/m<sup>3</sup>).
- 6. Half blocks contain a fork slot on only one side of the block.
- Interface Shear knobs are typically 10" (254mm) diameter by 4" (102mm) tall. Smaller knob diameters are available.

Face Texture:

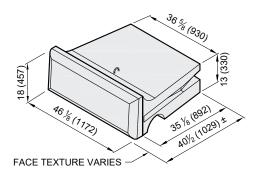
Block Weight:

Block Volume:

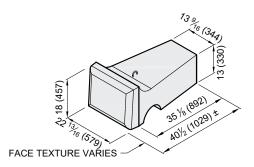
### **Block Library**

### R-41T 41" (1030mm) TOP \*

Cobble / Limestone Kingstone / Ledgestone 1750 lb (790 kg) 1680 lb (760 kg) 12.22 ft<sup>3</sup> (0.346 m<sup>3</sup>) 11.73 ft<sup>3</sup> (0.332 m<sup>3</sup>)

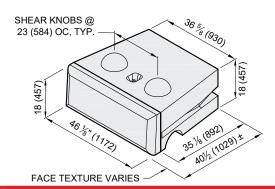


### R-41HT 41" (1030mm) HALF TOP \*



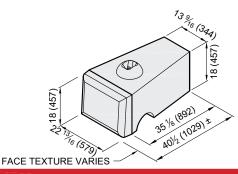
### R-41M 41" (1030mm) MIDDLE

Face Texture: Cobble / Limestone Kingstone / Ledgestone Face Texture: Block Weight: 2310 lb (1050 kg) 2240 lb (1020 kg)



### R-41HM 41" (1030mm) HALF MIDDLE

ace Texture: Cobble / Limestone Kingstone / Ledgestone

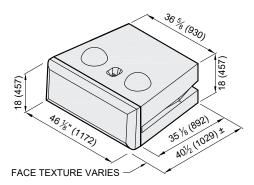


### R-41B 41" (1030mm) BOTTOM

 Face Texture:
 Cobble / Limestone
 Kingstone / Ledgestone

 Block Weight:
 2440 lb (1110 kg)
 2370 lb (1070 kg)

 Block Volume:
 17.06 ft³ (0.483 m³)
 16.56 ft³ (0.469 m³)



- 1. Units for dimensions are inches (mm), typical unless noted otherwise.
- Block production varies with each licensed Redi-Rock manufacturer. Confirm availability before Specifying or Ordering.
- 3. Center of Gravity is measured from the back of block.
- Actual block volumes and weights may vary.

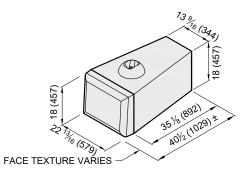
### R-41HB 41" (1030mm) HALF BOTTOM

 Face Texture:
 Cobble / Limestone
 Kingstone / Ledgestone

 Block Weight:
 1080 lb (490 kg)
 1050 lb (480 kg)

 Block Volume:
 7.58 ft³ (0.21 m³)
 7.33 ft³ (0.21 m³)

 Center of Gravity:
 21.7" (551 mm)
 21.2" (538 mm)



- 5. Weights are based upon a concrete density of 143 lb/ft<sup>3</sup> (2291kg/m<sup>3</sup>).
- 6. Half blocks contain a fork slot on only one side of the block.
- Interface Shear knobs are typically 10" (254mm) diameter by 4" (102mm) tall. Smaller knob diameters are available.
- \* 41" (1030mm) Top blocks are not typical and used in limited applications.

## **Block Library**

### R-41HC 41" (1030mm) HOLLOW-CORE

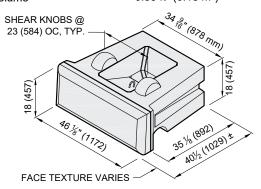
 Face Texture:
 Cobble / Limestone
 Kingstone / Ledgestone

 Block Weight:
 1,690 lb (780 kg)
 1,620 lb (735 kg)

 Block Volume:
 11.83 ft³ (0.33 m³)
 11.33 ft³ (0.32 m³)

 Center of Gravity:
 22.0" (558 mm)
 21.3" (540 mm)

Infill Volume 6.53 ft<sup>3</sup> (0.18 m<sup>3</sup>)



- 1. Units for dimensions are inches (mm), typical unless noted otherwise.
- 2. Block production varies with each licensed Redi-Rock manufacturer. Confirm availability before Specifying or Ordering.
- 3. Center of Gravity is measured from the back of block.
- 4. Actual block volumes and weights may vary.

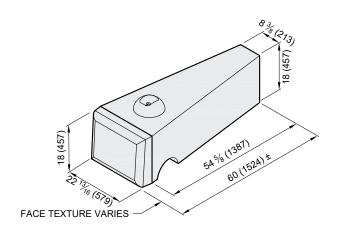
- 5. Weights are based upon a concrete density of 143 lb/ft<sup>3</sup> (2291kg/m<sup>3</sup>).
- 6. Half blocks contain a fork slot on only one side of the block.
- Interface Shear knobs are typically 10" (254mm) diameter by 4" (102mm) tall. Smaller knob diameters are available.

### **Block Library**

R-60M 60" (	(1520mm) MID	DLE
Face Texture:	Cobble / Limestone	Kingstone / Ledgestone
Block Weight:	3290 lb (1490 kg)	3220 lb (1460 kg)
Block Volume:	23.00 ft <sup>3</sup> (0.651 m <sup>3</sup> )	22.49 ft <sup>3</sup> (0.637 m <sup>3</sup> )
Center of Gravity:	31.0" (786 mm)	30.4" (772 mm)

# 

R-60HM 60'	' (1520mm) H <i>A</i>	ALF MIDDLE
Face Texture:	Cobble / Limestone	Kingstone / Ledgestone
Block Weight:	1340 lb (610 kg)	1300 lb (590 kg)
Block Volume:	9.34 ft <sup>3</sup> (0.264 m <sup>3</sup> )	9.09 ft <sup>3</sup> (0.258 m <sup>3</sup> )
Center of Gravity:	33.7" (856 mm)	33.1" (840 mm)



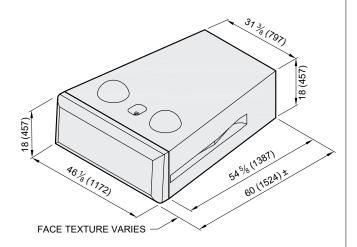
R-60B	60" (	(1520mm)	BOTTOM

 Face Texture:
 Cobble / Limestone
 Kingstone / Ledgestone

 Block Weight:
 3420 lb (1550 kg)
 3350 lb (1520 kg)

 Block Volume:
 23.90 ft³ (0.677 m³)
 23.40 ft³ (0.663 m³)

 Center of Gravity:
 31.6" (802 mm)
 31.0" (788 mm)



R-60HB 60" (1520mm) HALF BOTTOM

 Face Texture:
 Cobble / Limestone
 Kingstone / Ledgestone

 Block Weight:
 1400 lb (630 kg)
 1360 lb (620 kg)

 Block Volume:
 9.77 ft³ (0.277 m³)
 9.52 ft³ (0.270 m³)

 Center of Gravity:
 34.3" (871 mm)
 33.7" (856 mm)

- FACE TEXTURE VARIES
- 1. Units for dimensions are inches (mm), typical unless noted otherwise.
- Block production varies with each licensed Redi-Rock manufacturer. Confirm availability before Specifying or Ordering.
- 3. Center of Gravity is measured from the back of block.
- 4. Actual block volumes and weights may vary.

- 5. Weights are based upon a concrete density of 143 lb/ft<sup>3</sup> (2291kg/m<sup>3</sup>).
- 6. 60" (1520 mm) are typically used at the bottom of taller walls.
- 7. Half blocks contain a fork slot on only one side of the block.
- Interface Shear knobs are typically 10" (254mm) diameter by 4" (102mm) tall. Smaller knob diameters are available.

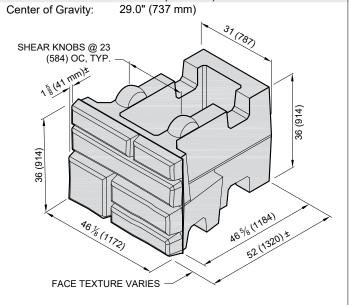
Face Texture:

### **Block Library**

# R-5236HC 52" (1320 mm) XL Holle

Ledgestone

Block Weight: 3330 lb (1510 kg)
Block Volume: 23.29 ft³ (0.660 m³)
Infill Volume: 22.88 ft³ (0.648 m³)



### R-7236HC 72" (1830 mm) XL Hollow-Core

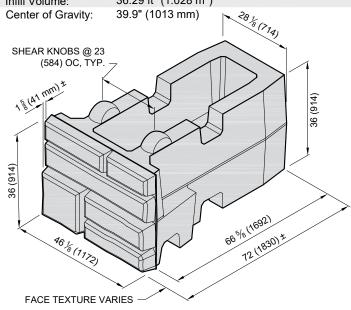
 Face Texture:
 Ledgestone

 Block Weight:
 4160 lb (1890 kg)

 Block Volume:
 29.10 ft³ (0.824 m³)

 Infill Volume:
 36.29 ft³ (1.028 m³)

 Center of Gravity:
 39.9" (1013 mm)



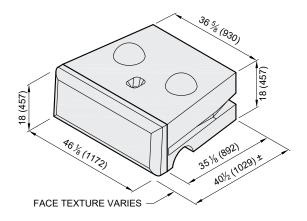
### R-9636HC 96" (2440 mm) XL Hollow-Core

Face Texture: Ledgestone 4840 lb (2190 kg) Block Weight: 33.83 ft3 (0.958 m3) Block Volume: 54.63 ft<sup>3</sup> (1.547 m<sup>3</sup>) Infill Volume: 55.3" (1405 mm) Center of Gravity: SHEAR KNOBS @ 23 (914) (584) OC, TYP. 36 (914) 905/8 (2302) 461/8 (1172) FACE TEXTURE VARIES

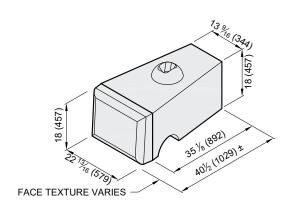
- 1. Units for dimensions are inches (mm), typical unless noted otherwise.
- 2. Block production varies with each licensed Redi-Rock manufacturer. Confirm availability before Specifying or Ordering.
- Center of Gravity is measured from the back of block, excluding stone infill.
- 4. Actual block volumes and weights may vary.
- 5. Weights are based upon a concrete density of 143 lb/ft<sup>3</sup> (2291kg/m<sup>3</sup>).
- Interface Shear knobs are nominally 10" (254mm) diameter by 4" (102 mm) tall.

### **Block Library**

R-419M	41" (1030mm) MIDDLE 9" (230mm) SETBACK			R-419HM	
Face Texture:	Cobble / Limestone	Kingstone / Ledgestone	Face Texture:	Cobble / Limestone	Kingstone / Ledgestone
Block Weight:	2320 lb (1050 kg)	2250 lb (1020 kg)	Block Weight:	1030 lb (470 kg)	1000 lb (450 kg)
Block Volume:	16.21 ft <sup>3</sup> (0.46 m <sup>3</sup> )	15.72 ft <sup>3</sup> (0.44 m <sup>3</sup> )	Block Volume:	7.20 ft <sup>3</sup> (0.20 m <sup>3</sup> )	6.96 ft <sup>3</sup> (0.20 m <sup>3</sup> )
Center of Gravity:	20.2" (514 mm)	19.7" (500 mm)	Center of Gravity:	21.3" (540 mm)	20.7" (525 mm)

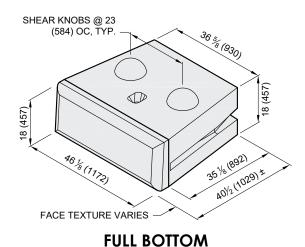


**FULL MIDDLE** 

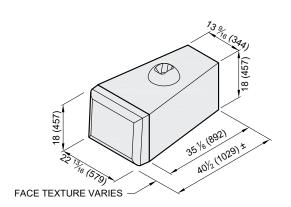


**HALF MIDDLE** 

R-419B	41"	(1030mm) BOTT	OM 9" (230mr	n) SETBACK	R-419HB
Face Texture:	Cobble / Limestone	Kingstone / Ledgestone	Face Texture:	Cobble / Limestone	Kingstone / Ledgestone
Block Weight:	2450 lb (1110 kg)	2380 lb (1080 kg)	Block Weight:	1090 lb (500 kg)	1060 lb (480 kg)
Block Volume:	17.13 ft <sup>3</sup> (0.48 m <sup>3</sup> )	16.63 ft <sup>3</sup> (0.47 m <sup>3</sup> )	Block Volume:	7.63 ft <sup>3</sup> (0.22 m <sup>3</sup> )	7.39 ft <sup>3</sup> (0.21 m <sup>3</sup> )
Center of Gravity:	20.6" (523 mm)	20.1" (510 mm)	Center of Gravity:	21.6" (548 mm)	21.0" (534 mm)



- 1. Units for dimensions are inches (mm), typical unless noted otherwise.
- 2. Block production varies with each licensed Redi-Rock manufacturer. Confirm availability before Specifying or Ordering.
- 3. Center of Gravity is measured from the back of block.
- 4. Actual block volumes and weights may vary.



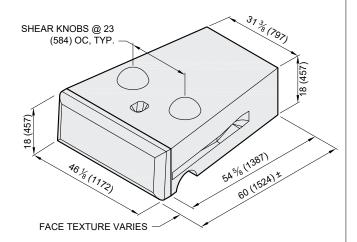
### HALF BOTTOM

- 5. Weights are based upon a concrete density of 143 lb/ft<sup>3</sup> (2291kg/m<sup>3</sup>).
- 6. Half blocks contain a fork slot on only one side of the block.
- Interface Shear knobs are typically 10" (254mm) diameter by 4" (102 mm) tall.

### **Block Library**

### R-609M 60" (1520mm) MIDDLE 9" (230mm) SETBACK R-609HM

Face Texture: Cobble / Limestone Kingstone / Ledgestone Face Texture:



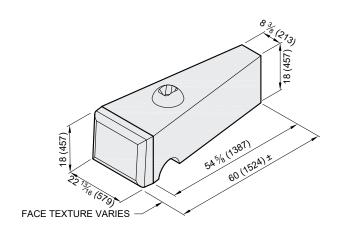
**FULL MIDDLE** 

 Face Texture:
 Cobble / Limestone
 Kingstone / Ledgestone

 Block Weight:
 1340 lb (610 kg)
 1310 lb (590 kg)

 Block Volume:
 9.37 ft³ (0.26 m³)
 9.12 ft³ (0.26 m³)

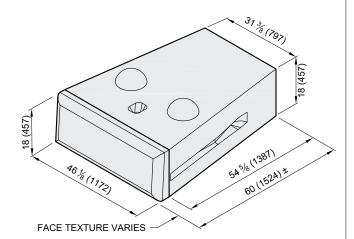
 Center of Gravity:
 33.6" (855 mm)
 33.0" (839 mm)



### HALF MIDDLE

### R-609B 60" (1520mm) BOTTOM 9" (230mm) SETBACK R-609HB

Face Texture: Cobble / Limestone Kingstone / Ledgestone Block Weight: 3430 lb (1550 kg) 3360 lb (1520 kg)



### **FULL BOTTOM**

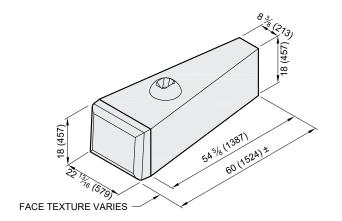
- 1. Units for dimensions are inches (mm), typical unless noted otherwise.
- Block production varies with each licensed Redi-Rock manufacturer. Confirm availability before Specifying or Ordering.
- 3. Center of Gravity is measured from the back of block.
- 4. Actual block volumes and weights may vary.

 Face Texture:
 Cobble / Limestone
 Kingstone / Ledgestone

 Block Weight:
 1400 lb (640 kg)
 1370 lb (620 kg)

 Block Volume:
 9.80 ft³ (0.28 m³)
 9.55 ft³ (0.27 m³)

 Center of Gravity:
 34.2" (869 mm)
 33.6" (854 mm)



### HALF BOTTOM

- 5. Weights are based upon a concrete density of 143 lb/ft<sup>3</sup> (2291kg/m<sup>3</sup>).
- 6. Half blocks contain a fork slot on only one side of the block.
- Interface Shear knobs are typically 10" (254mm) diameter by 4" (102 mm) tall.
- 8. 60" (1520 mm) Blocks are typically used at the bottom of taller walls.

### **Block Library**

### R-28PCT 28" (710mm) PC TOP

Face Texture: Cobble / Limestone
Block Weight: 1170 lb (530 kg)
Block Volume: 8.16 ft<sup>3</sup> (0.231 m<sup>3</sup>)
Center of Gravity: 15.3" (388 mm)

Kingstone / Ledgestone 1100 lb (500 kg) 7.66 ft<sup>3</sup> (0.217 m<sup>3</sup>) 14.6" (372 mm)

# 40(1016) 90(17172) 9

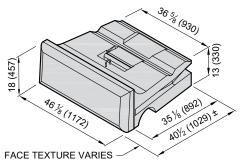
### R-41PCT 41" (1030mm) PC TOP

 Face Texture:
 Cobble / Limestone
 Kingstone / Ledgestone

 Block Weight:
 1630 lb (740 kg)
 1560 lb (710 kg)

 Block Volume:
 11.38 ft³ (0.32 m³)
 10.88 ft³ (0.31 m³)

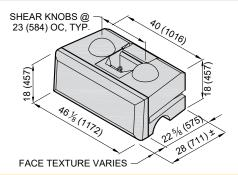
 Center of Gravity:
 21.8" (554 mm)
 21.1" (536 mm)



### R-28PCM 28" (710mm) PC MIDDLE

Face Texture: Cobble / Limestone
Block Weight: 1520 lb (690 kg)
Block Volume: 10.62 ft³ (0.301 m³)
Center of Gravity: 14.2" (360 mm)

Kingstone / Ledgestone 1450 lb (660 kg) 10.12 ft<sup>3</sup> (0.287 m<sup>3</sup>) 13.6" (346 mm)



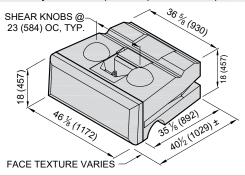
### R-41PCM 41" (1030mm) PC MIDDLE

 Face Texture:
 Cobble / Limestone
 Kingstone / Ledgestone

 Block Weight:
 2170 lb (990 kg)
 2100 lb (950 kg)

 Block Volume:
 15.2 ft³ (0.43 m³)
 14.69 ft³ (0.42 m³)

 Center of Gravity:
 20.6" (522 mm)
 20.0" (508 mm)



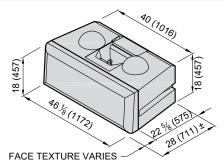
### R-28PCB 28" (710mm) PC BOTTOM

 Face Texture:
 Cobble / Limestone
 Kingstone / Ledgestone

 Block Weight:
 1620 lb (740 kg)
 1550 lb (700 kg)

 Block Volume:
 11.34 ft³ (0.321 m³)
 10.85 ft³ (0.307 m³)

 Center of Gravity:
 14.2" (362 mm)
 13.7" (349 mm)



- Units for dimensions are inches (mm), typical unless noted otherwise.
   Block production varies with each licensed Redi-Rock manufacturer.
   Confirm availability before Specifying or Ordering.
- 3. Center of Gravity is measured from the back of block.
- Actual block volumes and weights may vary.

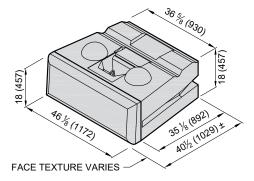
### R-41PCB 41" (1030mm) PC BOTTOM

 Face Texture:
 Cobble / Limestone
 Kingstone / Ledgestone

 Block Weight:
 2280 lb (1030 kg)
 2210 lb (1000 kg)

 Block Volume:
 15.92 ft³ (0.45 m³)
 15.42 ft³ (0.44 m³)

 Center of Gravity:
 20.2" (514mm)
 19.7" (501mm)



- 5. Weights are based upon a concrete density of 143 lb/ft<sup>3</sup> (2291kg/m<sup>3</sup>).
- Blocks contain a vertical slot for a 12" (300 mm) strip of geogrid soil reinforcement.
- Interface Shear knobs are typically 10" (254mm) diameter by 4" (102 mm) tall. Smaller knob diameters are available.

Face Texture:

## **Block Library**

### R-41PL 41" (1030mm) PLANTER

Cobble / Limestone Kingstone / Ledgestone

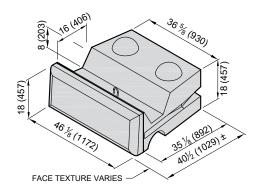
### R-41HPL 41" (1030mm) HALF PLANTER

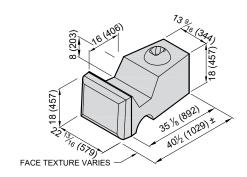
 Face Texture:
 Cobble / Limestone
 Kingstone / Ledgestone

 Block Weight:
 880 lb (400 kg)
 840 lb (380 kg)

 Block Volume:
 6.14 ft³ (0.17 m³)
 5.89 ft³ (0.17 m³)

 Center of Gravity:
 20.2" (513 mm)
 19.5" (495 mm)





#### R-MT MODIFIED TOP

 Face Texture:
 Cobble / Limestone
 Kingstone / Ledgestone

 Block Weight:
 1200 lb (540 kg)
 1130 lb (510 kg)

 Block Volume:
 8.38 ft³ (0.24 m³)
 7.88 ft³ (0.22 m³)

 Center of Gravity:
 17.9" (455 mm)
 17.2" (438 mm)

### R-MHT MODIFIED HALF TOP

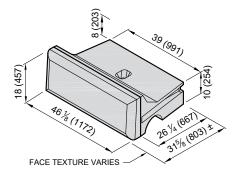
 Face Texture:
 Cobble / Limestone
 Kingstone / Ledgestone

 Block Weight:
 710 lb (320 kg)
 640 lb (290 kg)

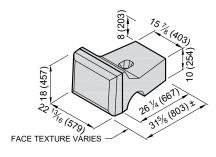
 Block Volume:
 4.95 ft³ (0.14 m³)
 4.45 ft³ (0.13 m³)

 Center of Gravity:
 20.7" (527 mm)
 19.8" (504 mm)

### SPECIALITY BLOCK



#### SPECIALITY BLOCK



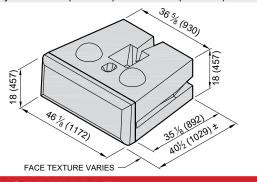
- 1. Units for dimensions are inches (mm), typical unless noted otherwise.
- Block production varies with each licensed Redi-Rock manufacturer. Confirm availability before Specifying or Ordering.
- 3. Center of Gravity is measured from the back of block.
- Actual block volumes and weights may vary.

- 5. Weights are based upon a concrete density of 143 lb/ft<sup>3</sup> (2291kg/m<sup>3</sup>).
- 6. Half blocks contain a fork slot on only one side of the block.
- Interface Shear knobs are typically 10" (254 mm) diameter by 4" (102 mm) tall.

## **Block Library**

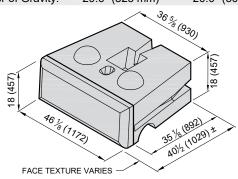
### R-AB ANCHOR BOTTOM

Face Texture: Cobble / Limestone Kingstone / Ledgestone 2370 lb (1070 kg) 2290 lb (1040 kg) **Block Weight:** 16.54 ft<sup>3</sup> (0.47 m<sup>3</sup>) 16.04 ft<sup>3</sup> (0.45 m<sup>3</sup>) Block Volume: 20.4" (519 mm) Center of Gravity: 21.0" (533 mm)



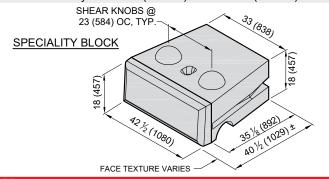
#### ANCHOR MIDDLE R-AM

Face Texture: Cobble / Limestone Kingstone / Ledgestone 2240 lb (1010 kg) 2160 lb (980 kg) **Block Weight:** 15.63 ft<sup>3</sup> (0.44 m<sup>3</sup>) 15.13 ft<sup>3</sup> (0.43 m<sup>3</sup>) Block Volume: 20.0" (509 mm) Center of Gravity: 20.6" (523 mm)



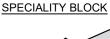
#### R-SM SHORT MIDDLE

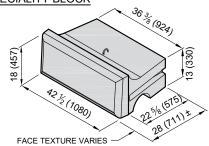
Face Texture: Cobble / Limestone Kingstone / Ledgestone **Block Weight:** 2140 lb (970 kg) 2080 lb (940 kg) 14.95 ft<sup>3</sup> (0.42 m<sup>3</sup>) 14.51 ft<sup>3</sup> (0.41 m<sup>3</sup>) Block Volume: 19.2" (487mm) Center of Gravity: 19.7" (499mm)



#### R-ST SHORT TOP

Face Texture: Cobble / Limestone Kingstone / Ledgestone Block Weight: 1110 lb (500 kg) 1050 lb (480 kg) 7.77 ft<sup>3</sup> (0.22 m<sup>3</sup>) 7.33 ft<sup>3</sup> (0.21 m<sup>3</sup>) Block Volume: Center of Gravity: 13.7" (349mm) 13.2" (336mm)





### R-419SM 9" (230mm) SETBACK SHORT MID

Cobble / Limestone Kingstone / Ledgestone Face Texture: Block Weight: 1280 lb (580 kg) 1240 lb (560 kg) Block Volume: 8.96 ft3 (0.25 m3) 8.66 ft<sup>3</sup> (0.24 m<sup>3</sup>) Center of Gravity: 20.0" (507mm) 19.5" (494mm)

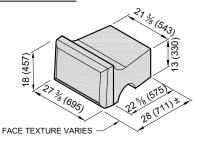
#### **R-419ST** 9" (230mm) SETBACK SHORT TOP

Cobble / Limestone Kingstone / Ledgestone Face Texture: Block Weight: 710 lb (320 kg) 660 lb (300 kg) 4.64 ft<sup>3</sup> (0.13 m<sup>3</sup>) 4.94 ft<sup>3</sup> (0.14 m<sup>3</sup>) Block Volume: Center of Gravity: 13.9" (352mm) 13.3" (339mm)

### SPECIALITY BLOCK 35/8 (892) 40/2(1029)± FACE TEXTURE VARIES

- 1. Units for dimensions are inches (mm), typical unless noted otherwise.
- 2. Block production varies with each licensed Redi-Rock manufacturer. Confirm availability before Specifying or Ordering
- 3. Center of Gravity is measured from the back of block.
- 4. Actual block volumes and weights may vary.

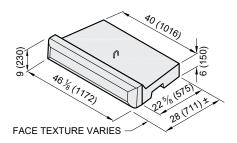
#### SPECIALITY BLOCK

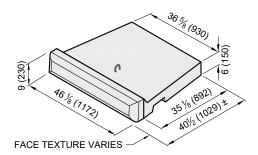


- 5. Weights are based upon a concrete density of 143 lb/ft<sup>3</sup> (2291kg/m<sup>3</sup>).
- 6. 27" (695) wide blocks contain a fork slot on only one side of the block. These are speciality blocks and may have limited availability and is only used in double 90 degree corner applications.
- 7. Interface Shear knobs are typically 10" (254mm) diameter by 4" (102 mm) tall. Smaller knob diameters are available.

## **Block Library**

R-28SDT		9" (230 mm) S	TEPDOWN TOP		R-41SDT
Face Texture:	Cobble / Limestone	Kingstone / Ledgestone	Face Texture:	Cobble / Limestone	Kingstone / Ledgestone
Block Weight:	600 lb (270 kg)	500 lb (230 kg)	Block Weight:	840 lb (380 kg)	740 lb (340 kg)
Block Volume:	4.2 ft <sup>3</sup> (0.12 m <sup>3</sup> )	3.4 ft <sup>3</sup> (0.10 m <sup>3</sup> )	Block Volume:	5.9 ft <sup>3</sup> (0.17 m <sup>3</sup> )	5.1 ft <sup>3</sup> (0.14 m <sup>3</sup> )





<sup>1.</sup> Units for dimensions are inches (mm), typical unless noted otherwise.

<sup>2.</sup> Block production varies with each licensed Redi-Rock manufacturer. Confirm availability before Specifying or Ordering.

<sup>3.</sup> Architectural faces on the blocks have varying texture.

<sup>4.</sup> Actual block volumes and weights may vary.
5. Weights are based upon a concrete density of 143 lb/ft<sup>3</sup> (2291 kg/m<sup>3</sup>).

### **Block Library**

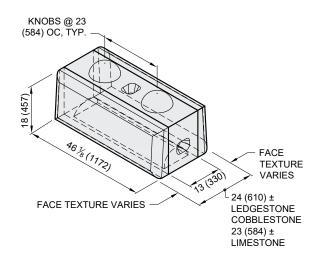
### F-SM STRAIGHT MIDDLE

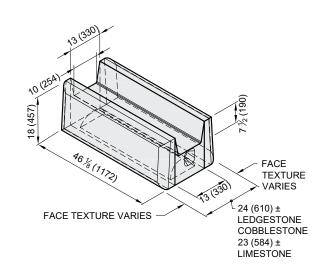
Face Texture: Cobble / Limestone **Block Weight:** 1410 lb (640 kg) 9.84 ft<sup>3</sup> (0.279 m<sup>3</sup>) Block Volume:

Kingstone / Ledgestone 1260 lb (570 kg) 8.84 ft<sup>3</sup> (0.250 m<sup>3</sup>)

### STRAIGHT GARDEN TOP

Face Texture: Cobble / Limestone Kingstone / Ledgestone 1050 lb (480 kg) 910 lb (410 kg) **Block Weight:** 7.35 ft<sup>3</sup> (0.208 m<sup>3</sup>) 6.35 ft<sup>3</sup> (0.180 m<sup>3</sup>) Block Volume:





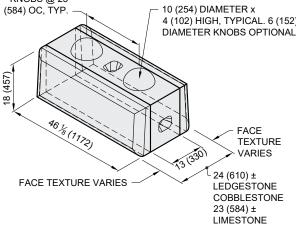
### F-SB STRAIGHT BOTTOM

Cobble / Limestone Kingstone / Ledgestone Face Texture: Block Weight: 1520 lb (690 kg) 1380 lb (630 kg) Block Volume: 10.65 ft<sup>3</sup> (0.302 m<sup>3</sup>) 9.66 ft<sup>3</sup> (0.273 m<sup>3</sup>)

### KNOBS @ 23 (584) OC, TYP. 10 (254) DIAMETER x 4 (102) HIGH, TYPICAL. 6 (152) DIAMETER KNOBS OPTIONAL (457)461/8 (1172) **FACE** TEXTURE VARIES 24 (610) ± **FACE TEXTURE VARIES** LEDGESTONE COBBLESTONE 23 (584) ± LIMESTONE

### F-ST STRAIGHT TOP

Face Texture: Cobble / Limestone Kingstone / Ledgestone Block Weight: 1380 lb (620 kg) 1230 lb (560 kg) 9.61 ft<sup>3</sup> (0.272 m<sup>3</sup>) 8.62 ft<sup>3</sup> (0.244 m<sup>3</sup>) **Block Volume:** 



- LIFTING INSERT OR TEXTURED TOP SURFACE, OPTIONAL 46 1 (1172) FACE **TEXTURE** VARIES 24 (610) ± FACE TEXTURE VARIES LEDGESTONE COBBLESTONE 23 (584) ± LIMESTONE
- 1. Units for dimensions are inches (mm), typical unless noted otherwise.
- 2. Block production varies with each licensed Redi-Rock manufacturer. Confirm availability before Specifying or Ordering
- 3. Architectural faces on the blocks have varying texture.
- 4. Actual block volumes and weights may vary.

- 5. Weights are based upon a concrete density of 143 lb/ft<sup>3</sup> (2291 kg/m<sup>3</sup>).
- 6. 6" (152 mm) diameter vertical semi-clyindrical voids at the ends of the block for mechanical tie-down are available, refer to Force Protection blocks for additional information.
- 7. Knobs are typically 10" (254mm) diameter by 4" (102 mm) tall. Smaller knobs are available.

Block Volume:

### **Block Library**

### F-VM VARIABLE RADIUS MIDDLE

### Face Texture: Cobble / Limestone K Block Weight: 1270 lb (570 kg) 1

8.86 ft<sup>3</sup> (0.251 m<sup>3</sup>)

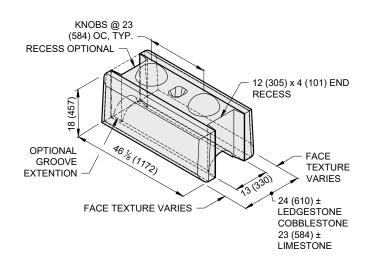
Kingstone / Ledgestone 1120 lb (510 kg) 7.86 ft<sup>3</sup> (0.223 m<sup>3</sup>)

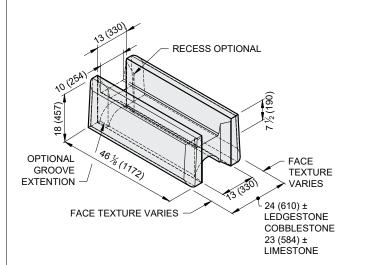
### F-VG VARIABLE RADIUS GARDEN TOP

 Face Texture:
 Cobble / Limestone
 Kingstone / Ledgestone

 Block Weight:
 970 lb (440 kg)
 820 lb (370 kg)

 Block Volume:
 6.76 ft³ (0.191 m³)
 5.76 ft³ (0.163 m³)





### F-VB VARIABLE RADIUS BOTTOM

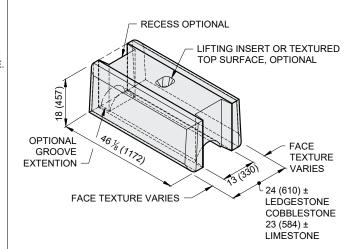
# Face Texture: Cobble / Limestone Kingstone / Ledgestone Block Weight: 1380 lb (630 kg) 1240 lb (560 kg) Block Volume: 9.65 ft³ (0.273 m³) 8.66 ft³ (0.245 m³)

### KNOBS @ 23 (584) OC, TYP. **RECESS OPTIONAL** 10 (254) DIAMETER x 4 (102) HIGH, TYPICAL. 6 (152) DIAMÉTER KNOBS AVAILABLE. 46 1 (1172) FACE TEXTURE **VARIES** 24 (610) ± **FACE TEXTURE VARIES** LEDGESTONE COBBLESTONE 23 (584) ± LIMESTONE

- 1. Units for dimensions are inches (mm), typical unless noted otherwise.
- Block production varies with each licensed Redi-Rock manufacturer. Confirm availability before Specifying or Ordering.
- 3. Variable radius feature can be cast on only one end, coordinate.

### F-VT VARIABLE RADIUS TOP

Face Texture: Cobble / Limestone Kingstone / Ledgestone
Block Weight: 1240 lb (560 kg) 1090 lb (500 kg)
Block Volume: 8.63 ft<sup>3</sup> (0.244 m<sup>3</sup>) 7.64 ft<sup>3</sup> (0.216 m<sup>3</sup>)



- 4. Architectural faces on the blocks have varying texture.
- 5. Actual block volumes and weights may vary.
- 6. Weights are based upon a concrete density of 143 lb/ft<sup>3</sup> (2291 kg/m<sup>3</sup>).
- Knobs are typically 10" (254 mm) diameter by 4" (102 mm) tall.
   Smaller knobs are available.

### **Block Library**

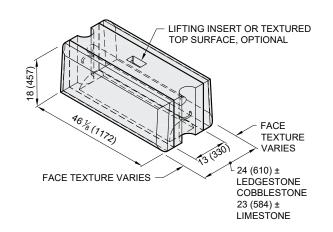
### F-FM FORCE PROTECTION MIDDLE

# Face Texture: Cobble / Limestone Kingstone / Ledgestone Block Weight: 1350 lb (610 kg) 1200 lb (550 kg) Block Volume: 9.41 ft³ (0.267 m³) 8.42 ft³ (0.238 m³)

### KNOBS @ 23 (584) OC, TYP. 6 (152) DIAMETER x 18 (457) TÀLL RECESS EACH END CAST-IN #4 (#13) REBAR HOOK EACH END 461/8 (1172) **FACE TEXTURE** VARIES 24 (610) ± FACE TEXTURE VARIES LEDGESTONE COBBLESTONE 23 (584) ± LIMESTONE

### F-FT FORCE PROTECTION TOP

Face Texture:	Cobble / Limestone	Kingstone / Ledgestone
Block Weight:	\ 0,	1170 lb (530 kg)
Block Volume:	9.19 ft <sup>3</sup> (0.260 m <sup>3</sup> )	8.19 ft <sup>3</sup> (0.232 m <sup>3</sup> )

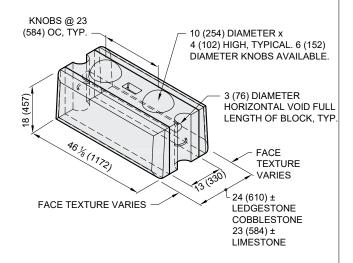


### F-FB FORCE PROTECTION BOTTOM

 Face Texture:
 Cobble / Limestone
 Kingstone / Ledgestone

 Block Weight:
 1460 lb (660 kg)
 1320 lb (600 kg)

 Block Volume:
 10.23 ft³ (0.290 m³)
 9.23 ft³ (0.261 m³)



- 1. Units for dimensions are inches (mm), typical unless noted otherwise.
- Block production varies with each licensed Redi-Rock manufacturer. Confirm availability before Specifying or Ordering.
- 3. Architectural faces on the blocks have varying texture.
- 4. Actual block volumes and weights may vary.
- 5. Weights are based upon a concrete density of 143 lb/ft<sup>3</sup> (2291 kg/m<sup>3</sup>).
- Knobs are typically 10" (254mm) diameter by 4" (102 mm) tall. Smaller knobs are available.

### **Block Library**

### F-CM CORNER MIDDLE

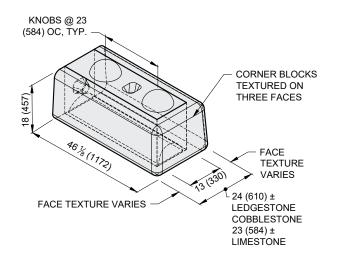
Face Texture: Cobble /
Block Weight: 1370 lb (i)
Block Volume: 9.6 ft<sup>3</sup> (0.

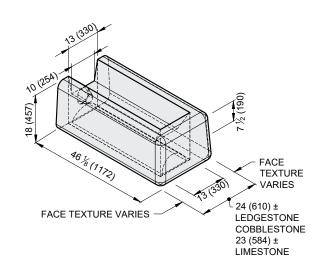
Cobble / Limestone Kingstone / Ledgestone 1370 lb (620 kg) 1360 lb (620 kg) 9.6 ft<sup>3</sup> (0.27m<sup>3</sup>) 9.5 ft<sup>3</sup> (0.27m<sup>3</sup>)

### F-CG CORNER GARDEN TOP

Face Texture:
Block Weight:
Block Volume:

Cobble / Limestone 1070 lb (480 kg) 7.5 ft<sup>3</sup> (0.21m<sup>3</sup>) Kingstone / Ledgestone 1060 lb (480 kg) 7.4 ft<sup>3</sup> (0.21m<sup>3</sup>)





### F-CB CORNER BOTTOM

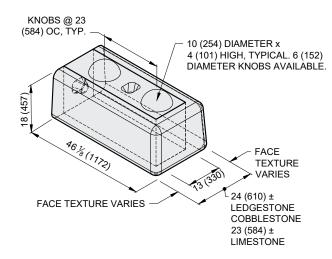
 Face Texture:
 Cobble / Limestone
 Kingstone / Ledgestone

 Block Weight:
 1490 lb (680 kg)
 1480 lb (670 kg)

 Block Volume:
 10.4 ft³ (0.30m³)
 10.3 ft³ (0.29m³)

### F-CT CORNER TOP

Face Texture: Cobble / Limestone Kingstone / Ledgestone
Block Weight: 1340 lb (610 kg) 1330 lb (600 kg)
Block Volume: 9.4 ft<sup>3</sup> (0.26m<sup>3</sup>) 9.3 ft<sup>3</sup> (0.26m<sup>3</sup>)



- LIFTING INSERT OR TEXTURED TOP SURFACE, OPTIONAL

  FACE TEXTURE VARIES

  FACE TEXTURE VARIES

  24 (610) ±

  LEDGESTONE

  COBBLESTONE

  23 (584) ±

  LIMESTONE
- 1. Units for dimensions are inches (mm), typical unless noted otherwise.
- Block production varies with each licensed Redi-Rock manufacturer. Confirm availability before Specifying or Ordering.
- 3. Architectural faces on the blocks have varying texture.
- 4. Actual block volumes and weights may vary.
- 5. Weights are based upon a concrete density of 143 lb/ft<sup>3</sup> (2291 kg/m<sup>3</sup>).
- Knobs are typically 10" (254mm) diameter by 4" (102 mm) tall. Smaller knobs are available.

Block Volume:

### **Block Library**

# F-HCM HALF CORNER MIDDLE

Cobble / Limestone Face Texture: 660 lb (300 kg) **Block Weight:** 

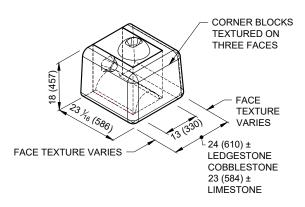
4.6 ft<sup>3</sup> (0.13m<sup>3</sup>)

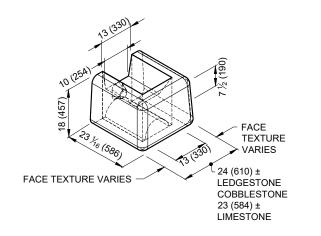
Kingstone / Ledgestone 650 lb (300 kg)

4.6 ft<sup>3</sup> (0.13m<sup>3</sup>)

#### F-HCG HALF CORNER GARDEN TOP

Cobble / Limestone Kingstone / Ledgestone Face Texture: 530 lb (240 kg) **Block Weight:** 530 lb (240 kg) 3.7 ft<sup>3</sup> (0.11m<sup>3</sup>) Block Volume: 3.7 ft<sup>3</sup> (0.10m<sup>3</sup>)



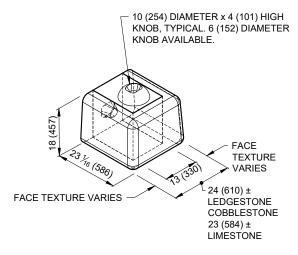


### F-HCB HALF CORNER BOTTOM

Face Texture: Cobble / Limestone Kingstone / Ledgestone **Block Weight:** 710 lb (320 kg) 700 lb (320 kg) 5.0 ft<sup>3</sup> (0.14m<sup>3</sup>) 4.9 ft<sup>3</sup> (0.14m<sup>3</sup>) Block Volume:

### F-HCT HALF CORNER TOP

Face Texture: Cobble / Limestone Kingstone / Ledgestone Block Weight: 640 lb (290 kg) 630 lb (290 kg) 4.5 ft<sup>3</sup> (0.13m<sup>3</sup>) 4.4 ft<sup>3</sup> (0.13m<sup>3</sup>) Block Volume:

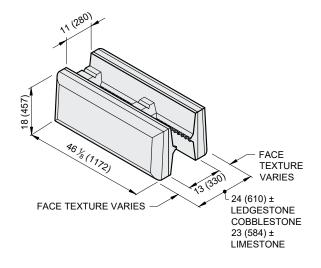


- LIFTING INSERT OR TEXTURED TOP SURFACE, OPTIONAL FACE 23 <sub>1/6</sub> (5<sub>86)</sub> **TEXTURE** VARIES 24 (610) ± FACE TEXTURE VARIES LEDGESTONE COBBLESTONE 23 (584) ± LIMESTONE
- 1. Units for dimensions are inches (mm), typical unless noted otherwise.
- 2. Block production varies with each licensed Redi-Rock manufacturer. Confirm availability before Specifying or Ordering.
- 3. Architectural faces on the blocks have varying texture.
- 4. Actual block volumes and weights may vary.
- 5. Weights are based upon a concrete density of 143 lb/ft<sup>3</sup> (2291 kg/m<sup>3</sup>).
- 6. Knobs are typically 10" (254mm) diameter by 4" (102 mm) tall. Smaller knobs are available.

### **Block Library**

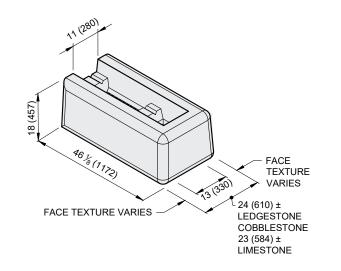
### F-HC HOLLOW-CORE

# Face Texture: Cobble / Limestone Kingstone / Ledgestone Block Weight: 910 lb (410 kg) 770 lb (350 kg) Block Volume: 6.38 ft³ (0.181 m³) 5.38 ft³ (0.152 m³) Infill Volume: 4.09 ft³ (0.116 m³)



### F-CHC CORNER HOLLOW-CORE

Face Texture:	Cobble / Limestone	Kingstone / Ledgestone
Block Weight:	1000 lb (460 kg)	970 lb (440 kg)
Block Volume:	7.01 ft <sup>3</sup> (0.198 m <sup>3</sup> )	6.80 ft <sup>3</sup> (0.192 m <sup>3</sup> )
Infill Volume:	3.37 ft <sup>3</sup> (0	).095 m <sup>3</sup> )



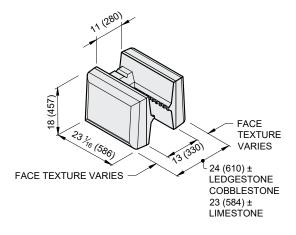
### F-HHC HALF HOLLOW-CORE

 Face Texture:
 Cobble / Limestone
 Kingstone / Ledgestone

 Block Weight:
 460 lb (210 kg)
 390 lb (180 kg)

 Block Volume:
 3.19 ft³ (0.090 m³)
 2.69 ft³ (0.076 m³)

 Infill Volume:
 2.04 ft³ (0.058 m³)



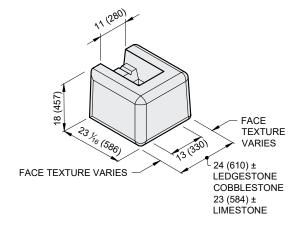
### F-HCHC HALF CORNER HOLLOW-CORE

 Face Texture:
 Cobble / Limestone
 Kingstone / Ledgestone

 Block Weight:
 550 lb (250 kg)
 510 lb (230 kg)

 Block Volume:
 3.81 ft³ (0.108 m³)
 3.53 ft³ (0.100 m³)

 Infill Volume:
 1.31 ft³ (0.037 m³)



- 1. Units for dimensions are inches (mm), typical unless noted otherwise.
- 2. Confirm block production with licensed Redi-Rock manufacturer.
- 3. Architectural faces on the blocks have varying texture.
- 4. Average block weights shown. Actual block volumes and weights may vary.
- 5. Weights are based upon a concrete density of 143 lb/ft<sup>3</sup> (2291 kg/m<sup>3</sup>).

Face Texture:

Block Weight:

Block Volume:

### **Block Library**

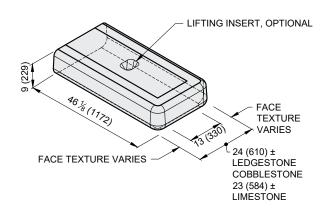
### F-9SC 9" (230) STEPDOWN CORNER

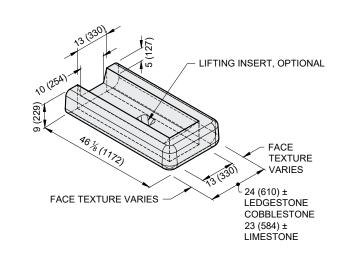
Cobble / Limestone Kingstone / Ledgestone 740 lb (340 kg) 5.17 ft<sup>3</sup> (0.146 m<sup>3</sup>)

660 lb (300 kg) 4.60 ft<sup>3</sup> (0.130 m<sup>3</sup>)

#### (230) STEPDOWN GARDEN F-9SG

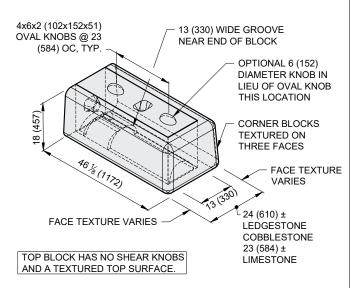
Cobble / Limestone Kingstone / Ledgestone Face Texture: **Block Weight:** 550 lb (250 kg) 470 lb (210 kg) 3.86 ft<sup>3</sup> (0.109 m<sup>3</sup>) 3.30 ft<sup>3</sup> (0.093 m<sup>3</sup>) Block Volume:





#### F-90C 90 DEGREE CORNER

Face Texture: Cobble / Limestone Kingstone / Ledgestone Block Weight: 1330 lb (600 kg) 1320 lb (600 kg) Block Volume: 9.3 ft<sup>3</sup> (0.26m<sup>3</sup>) 9.2 ft<sup>3</sup> (0.26m<sup>3</sup>)



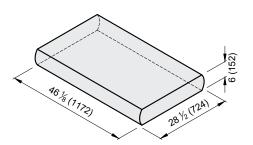
- 1. Units for dimensions are inches (mm), typical unless noted otherwise.
- 2. Block production varies with each licensed Redi-Rock manufacturer. Confirm availability before Specifying or Ordering.
- 3. Architectural faces on the blocks have varying texture.
- 4. Actual block volumes and weights may vary.
- 5. Weights are based upon a concrete density of 143 lb/ft<sup>3</sup> (2291 kg/m<sup>3</sup>).

### ACCESSORIES (CAP AND STEP BLOCKS)

### **Block Library**

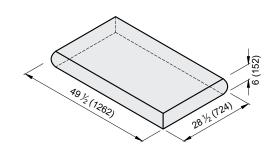
### A-2SC TWO-SIDED

### Block Weight: 630 lb (290 kg) Block Volume: 4.42 ft<sup>3</sup> (0.125 m<sup>3</sup>)



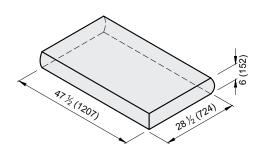
### A-4SC FOUR-SIDED

Block Weight: 670 lb (300 kg)
Block Volume: 4.65 ft<sup>3</sup> (0.132 m<sup>3</sup>)



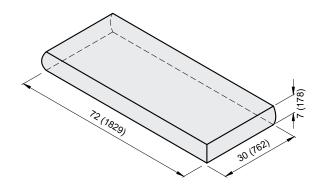
### A-3SC THREE-SIDED

### Block Weight: 660 lb (300 kg) Block Volume: 4.59 ft<sup>3</sup> (0.130 m<sup>3</sup>)



### A-3S72 THREE-SIDED STEP 72"

Block Weight: 1,230 lb (560 kg) Block Volume: 8.58 ft<sup>3</sup> (0.243 m<sup>3</sup>)



- 1. Units for dimensions are inches (mm), typical unless noted otherwise.
- 2. Block production varies with each licensed Redi-Rock manufacturer. Confirm availability before Specifying or Ordering.
- 3. Actual block volumes and weights may vary.
- 4. Weights are based upon a concrete density of 143 lb/ft<sup>3</sup> (2291 kg/m<sup>3</sup>).

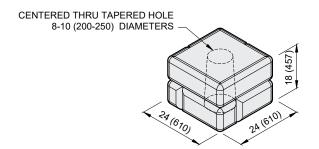
### **ACCESSORIES (COLUMN BLOCKS)**

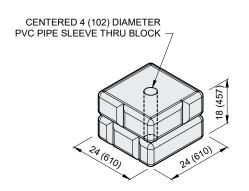
### **Block Library**

### A-COL8 COLUMN - 8" (203mm) CORE

A-COL4 COLUMN - 4" (102mm) CORE

Block Weight: 730 lb (330 kg) Block Volume: 5.1 ft<sup>3</sup> (0.14 m<sup>3</sup>) Block Weight: 810 lb (370 kg) Block Volume: 5.6 ft<sup>3</sup> (0.16 m<sup>3</sup>)



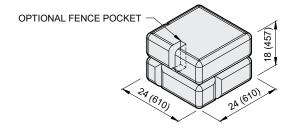


### A-COLS COLUMN - SOLID CORE

### A-CC COLUMN CAP

Block Weight: 830 lb (380 kg)
Block Volume: 5.8 ft<sup>3</sup> (0.16 m<sup>3</sup>)

Block Weight: 390 lb (180 kg) Block Volume: 2.7 ft<sup>3</sup> (0.08 m<sup>3</sup>)



- 1. Units for dimensions are inches (mm), typical unless noted otherwise.
- 2. Block production varies with each licensed Redi-Rock manufacturer. Confirm availability before Specifying or Ordering.
- 3. Actual block volumes and weights may vary.

- 4. Weights are based upon a concrete density of 143 lb/ft<sup>3</sup> (2291 kg/m<sup>3</sup>).
- Weight and volume ranges represents the blocks with the maximum hole size shown and with no hole.
- 6. Optional fence rail pockets available upon request. Typical pocket size is: 2 (50) wide x 5 (130) deep x 9 (230) tall.